
Understanding THE LEARNERS



Service Design

using your research question to better understand your

learners





ENGAGEMENT

Connecting the dots and building relationships between different citizens, stakeholders and partners.

DESIGN

1. Be People Centred 2. Communicate (Visually & Inclusively) 3. Collaborate & Co-Create 4. Iterate, Iterate, Iterate

'the only true wisdom is in knowing you know HALLENGE nothing'

Soçrates

METHODS BANK

Develop

Deliver

Discover

Define

Explore, Shape, Build

Creating the conditions that allow innovation, including culture change, skills and mindset.

LEADERSHIP



Service Design places the user at the heart of designing services.

It always begins with a challenge and delivers an outcome.

No voices aremore important than others.

OUTCOME

Everyone's lived experience is valuable to the process.

www.designcouncil.org.uk



WHAT YOU WILL NEED:

- Sharpies
- Post-its


ONE APPROACH:

- Bring together a stakeholder group
- Present the broad research question and ask people to write thoughts, feelings, questions on post-its, for example, How do we
- Ask the group(s) to begin to categorise and distill all the ideas into 9 main points
- Rank these points as 3 high priority, 3 medium priority, 3 low priority

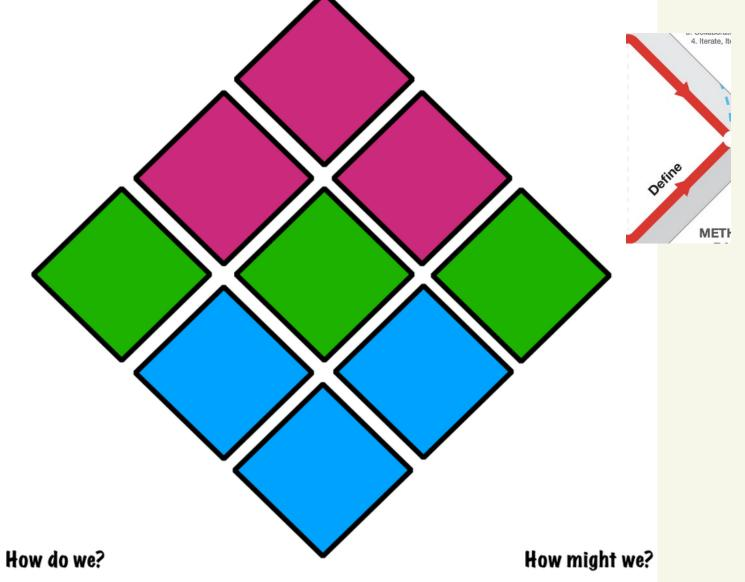
These priorities then let you dig a bit deeper into the research question

1.Brainstorming

Who has a stake in your challenge? How do you get the Ir voice heard?



2. Diamond 9

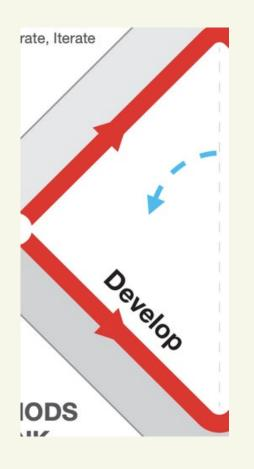


Better to DLthan to idle?



Have a broad brainstorming discussion on this and try to distill thoughts, questions, ideas into the Diamond 9)

What are the benefits of IDL?



3. Lotus Blossom

This approach is based on Phil Delalande's Lotus Blossom and is described here by the Service Design Academy at Dundee and Angus College: http://bit.ly/LotusSDA

WHAT YOU WILL NEED:

- Sharpies
- Post-its


ONE APPROACH:

- Bring together a stakeholder group
- Take one of the top 3 priorities from your Brainstorming/Diamond 9 and place it in the centre of your Lotus Blossom
- Ask the group(s) to suggest ways this could be done, or solutions to this challenge, as the petals of the lotus blossom

These suggestions should help you identify actions you could take forward and you might want to vote on which ones are the best to action in a short, medium and longer timescale








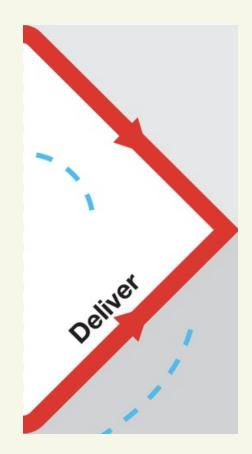


You would use one of the three priorities from the first task to ideate solutions, but to have a go at this, you could try Play Pedagogy' and look at solutions for increasing this approach with a particular group of learners

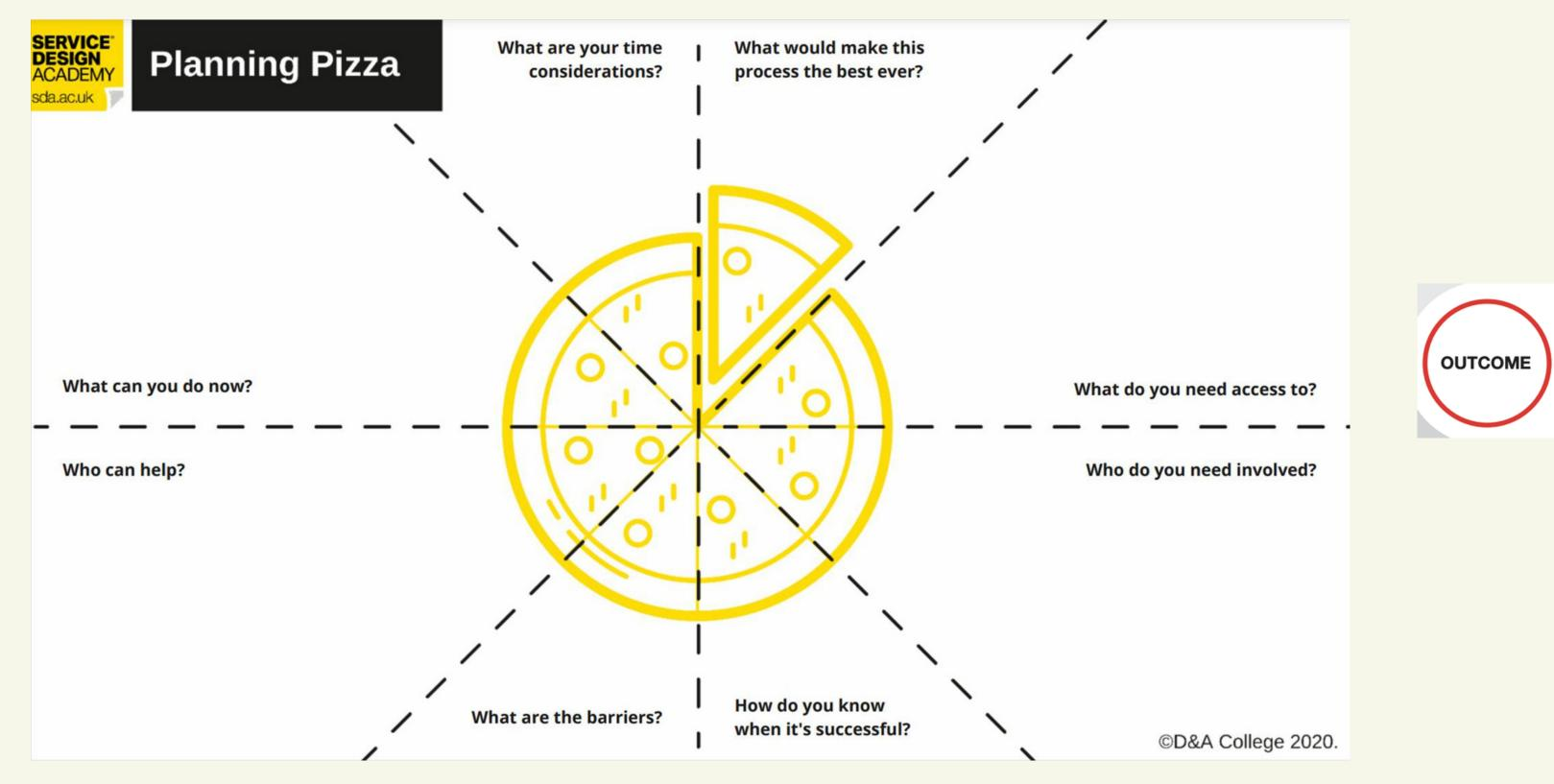




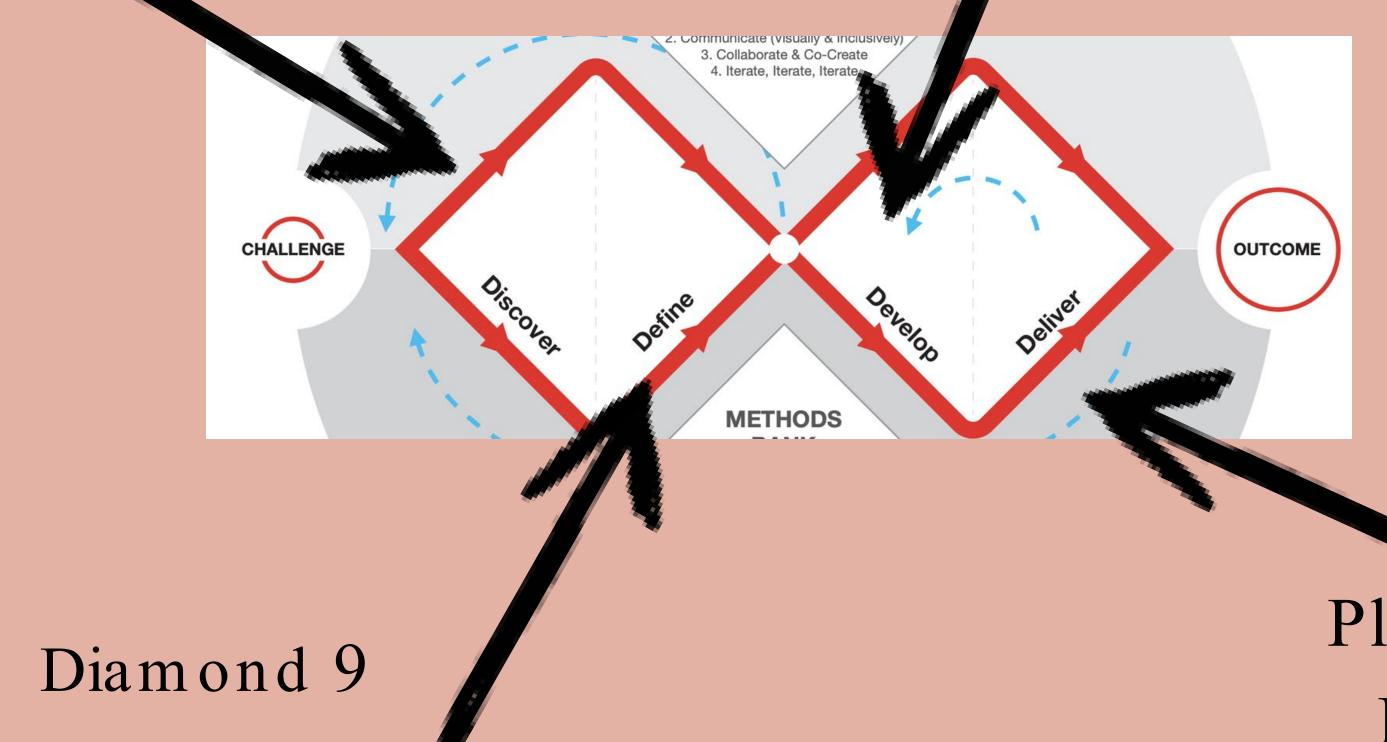




4. Planning Pizza



Brainstorming





Planning Pizza

Could you use any of these tools for curriculum making?

Get in touch:

curriculuminnovation@educationscotland.gov.scot