

Pre-inspection questionnaire summary report Inspection week: 3 February 2025

Questionnaire for young people in secondary stages (02)

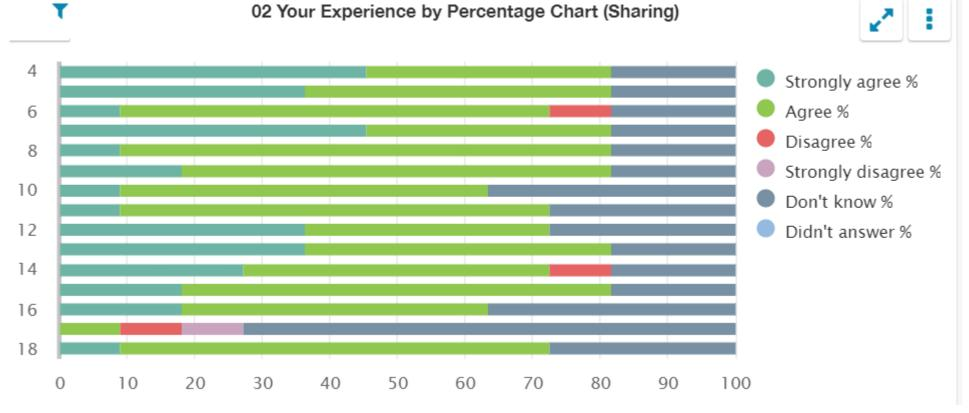
02 Your experience by percentage (sharing)

Q No.	Question	Response Count	Strongly agree %	Agree %	Disagree %	Strongly disagree %	Don't know %	Didn't answer %
4	I feel safe when I am at school.	11	45.45	36.36	0.00	0.00	18.18	0.00
5	My school helps me to feel safe.	11	36.36	45.45	0.00	0.00	18.18	0.00
6	I have someone in my school I can speak to if I am upset or worried about something.	11	9.09	63.64	9.09	0.00	18.18	0.00
7	Staff treat me fairly and with respect.	11	45.45	36.36	0.00	0.00	18.18	0.00
8	Other young people treat me fairly and with respect.	11	9.09	72.73	0.00	0.00	18.18	0.00
9	My school helps me to understand and respect other people.	11	18.18	63.64	0.00	0.00	18.18	0.00
10	My school is helping me to become confident.	11	9.09	54.55	0.00	0.00	36.36	0.00
11	My school teaches me how to lead a healthy lifestyle.	11	9.09	63.64	0.00	0.00	27.27	0.00
12	There are lots of chances at my school for me to get regular exercise.	11	36.36	36.36	0.00	0.00	27.27	0.00
13	My school offers me the opportunity to take part in activities in school beyond the classroom and timetabled day.	11	36.36	45.45	0.00	0.00	18.18	0.00
14	I have the opportunity to discuss my achievements outwith school with an adult in school who knows me well.	11	27.27	45.45	9.09	0.00	18.18	0.00
15	My school listens to my views.	11	18.18	63.64	0.00	0.00	18.18	0.00
16	My school takes my views into account.	11	18.18	45.45	0.00	0.00	36.36	0.00
17	My homework helps me to understand and improve my work in school.	11	0.00	9.09	9.09	9.09	72.73	0.00
18	I was given good advice to make choices about taking the subjects that are right for me.	11	9.09	63.64	0.00	0.00	27.27	0.00

02 Your experience by percentage chart (sharing)

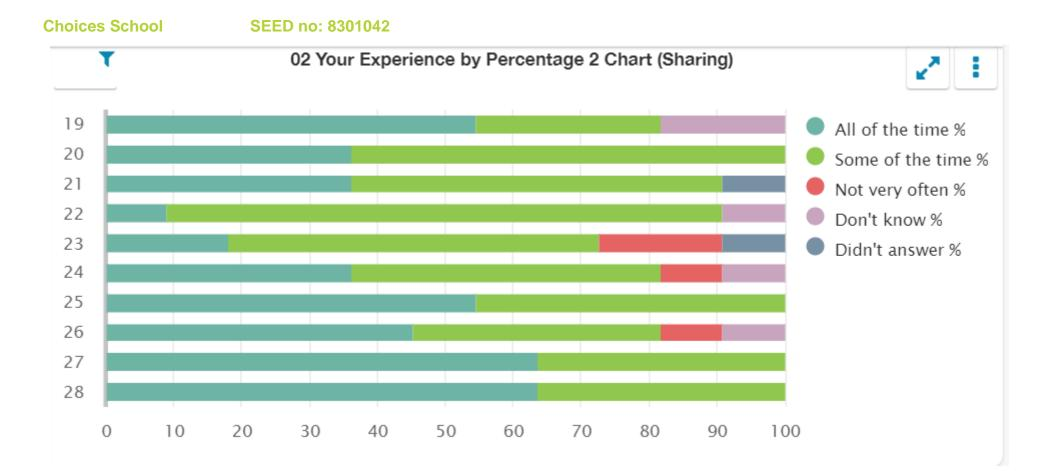


02 Your Experience by Percentage Chart (Sharing)



02 Your experience by percentage 2 (sharing)

Q No.	Question	Response Count	All of the time %	Some of the time %	Not very often %	Don't know %	Didn't answer %
19	Staff help young people to be responsible for their own behaviour.	11	54.55	27.27	0.00	18.18	0.00
20	I feel comfortable approaching staff with questions or suggestions.	11	36.36	63.64	0.00	0.00	0.00
21	I am given the opportunity to influence what and how I learn.	11	36.36	54.55	0.00	0.00	9.09
22	I enjoy learning at school.	11	9.09	81.82	0.00	9.09	0.00
23	I feel that my work in school is hard enough.	11	18.18	54.55	18.18	0.00	9.09
24	I know who to ask to get help if I find my work too hard.	11	36.36	45.45	9.09	9.09	0.00
25	Staff help me to understand how I am progressing in my school work.	11	54.55	45.45	0.00	0.00	0.00
26	The feedback I receive on my work helps me to improve my learning.	11	45.45	36.36	9.09	9.09	0.00
27	I am encouraged by staff to do the best I can.	11	63.64	36.36	0.00	0.00	0.00
28	I am happy with the quality of teaching in my school.	11	63.64	36.36	0.00	0.00	0.00



Questionnaire for parents/carers of children in secondary stages (05)

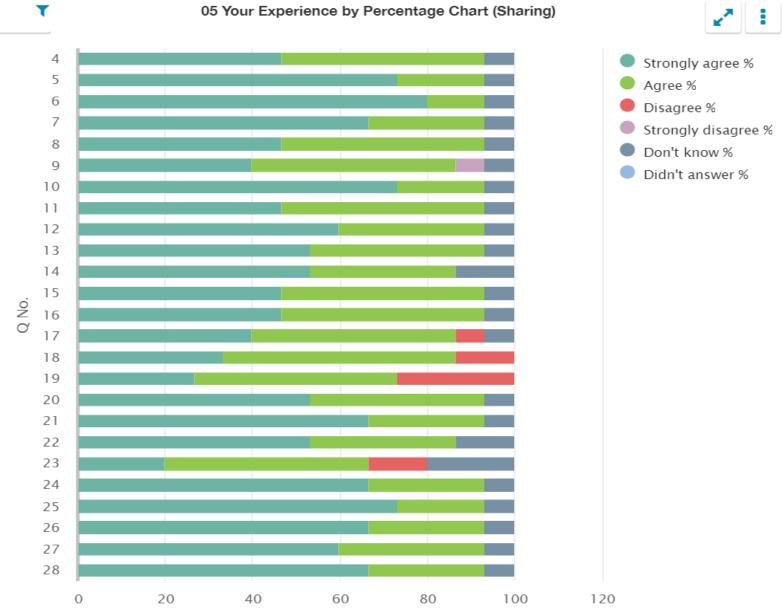
05 Your experience by percentage (sharing)

Q No.	Question	Response Count	Strongly agree %	Agree %	Disagree %	Strongly disagree %	Don't know %	Didn't answer %
4	My child likes being at this school.	15	46.67	46.67	0.00	0.00	6.67	0.00
5	Staff treat my child fairly and with respect.	15	73.33	20.00	0.00	0.00	6.67	0.00
6	I feel that my child is safe at the school.	15	80.00	13.33	0.00	0.00	6.67	0.00
7	The school helps my child to feel confident.	15	66.67	26.67	0.00	0.00	6.67	0.00
8	I feel staff really know my child as an individual.	15	46.67	46.67	0.00	0.00	6.67	0.00
9	My child finds their learning activities hard enough.	15	40.00	46.67	0.00	6.67	6.67	0.00
10	My child receives the help he/she needs to do well.	15	73.33	20.00	0.00	0.00	6.67	0.00
11	My child is encouraged by the school to be healthy and take regular exercise.	15	46.67	46.67	0.00	0.00	6.67	0.00
12	The school supports my child's emotional wellbeing.	15	60.00	33.33	0.00	0.00	6.67	0.00
13	My child is making good progress at the school.	15	53.33	40.00	0.00	0.00	6.67	0.00
14	My child was well supported to make choices about taking the subjects that are right for them.	15	53.33	33.33	0.00	0.00	13.33	0.00
15	I receive helpful, regular feedback about how my child is learning and developing e.g. informal feedback, reports and learning profiles.	15	46.67	46.67	0.00	0.00	6.67	0.00
16	The information I receive about how my child is doing reaches me at the right time.	15	46.67	46.67	0.00	0.00	6.67	0.00
17	I understand how my child's progress is assessed.	15	40.00	46.67	6.67	0.00	6.67	0.00
18	The school gives me advice on how to support my child's learning at home.	15	33.33	53.33	13.33	0.00	0.00	0.00
19	The school organises activities where my child and I can learn together.	15	26.67	46.67	26.67	0.00	0.00	0.00
20	The school takes my views into account when making changes.	15	53.33	40.00	0.00	0.00	6.67	0.00
21	I feel comfortable approaching the school with questions, suggestions and/or a problem.	15	66.67	26.67	0.00	0.00	6.67	0.00

Q No.	Question (cont.)	Response Count	Strongly agree %	Agree %	Disagree %	Strongly disagree %	Don't know %	Didn't answer %
22	I feel encouraged to be involved in the work of the Parent Council and/or parent association.	15	53.33	33.33	0.00	0.00	13.33	0.00
23	I am kept informed about the work of the Parent Council and/or parent association.	15	20.00	46.67	13.33	0.00	20.00	0.00
24	I am satisfied with the quality of teaching in the school.	15	66.67	26.67	0.00	0.00	6.67	0.00
25	The school is well led and managed.	15	73.33	20.00	0.00	0.00	6.67	0.00
26	The school encourages young people to treat others with respect.	15	66.67	26.67	0.00	0.00	6.67	0.00
27	I would recommend the school to other parents.	15	60.00	33.33	0.00	0.00	6.67	0.00
28	Overall, I am satisfied with the school.	15	66.67	26.67	0.00	0.00	6.67	0.00

SEED no: 8301042

05 Your experience by percentage chart (sharing)



8 | responses may not add up to 100%