

Pre-inspection questionnaire summary report Inspection week: 22 January 2024

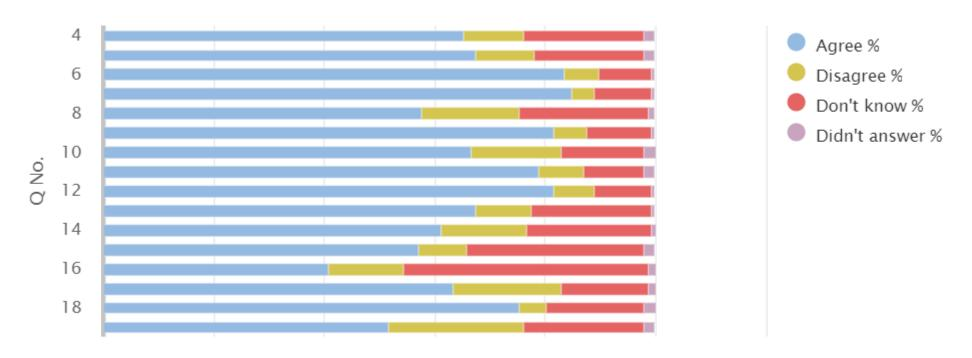
SEED no: 5256127

Questionnaire for children in primary stages (01)

01 Your experience by percentage (sharing)

Q No.	Question	Response Count	Agree %	Disagree %	Don't know %	Didn't answer %
4	I feel safe when I am at school.	147	65.31	10.88	21.77	2.04
5	My school helps me to feel safe.	147	67.35	10.88	19.73	2.04
6	I have someone in my school I can speak to if I am upset or worried about something.	147	83.67	6.12	9.52	0.68
7	Staff treat me fairly and with respect.	147	85.03	4.08	10.2	0.68
8	Other children treat me fairly and with respect.	147	57.82	17.69	23.13	1.36
9	My school helps me to understand and respect other people.	147	81.63	6.12	11.56	0.68
10	My school is helping me to become confident.	147	66.67	16.33	14.97	2.04
11	My school teaches me how to lead a healthy lifestyle.	147	78.91	8.16	10.88	2.04
12	There are lots of chances at my school for me to get regular exercise.	147	81.63	7.48	10.2	0.68
13	My school offers me the opportunity to take part in activities in school beyond the classroom and timetabled day.	147	67.35	10.2	21.77	0.68
14	I have the opportunity to discuss my achievements outwith school with an adult in school who knows me well.	147	61.22	15.65	22.45	0.68
15	My school listens to my views.	147	57.14	8.84	31.97	2.04
16	My school takes my views into account.	147	40.82	13.61	44.22	1.36
17	I feel comfortable approaching staff with questions or suggestions.	147	63.27	19.73	15.65	1.36
18	Staff help me to understand how I am progressing in my school work.	147	75.51	4.76	17.69	2.04
19	My homework helps me to understand and improve my work in school.	147	51.7	24.49	21.77	2.04

01 Your experience by percentage chart (sharing)

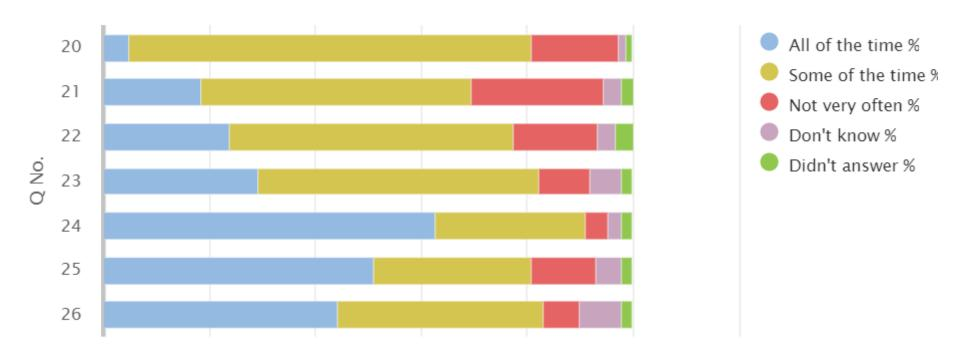


01 Your experience by percentage 2 (sharing)

Q No.	Question	Response Count	All of the time %	Some of the time %	Not very often %	Don't know %	Didn't answer %
20	Other children behave well.	147	4.76	76.19	16.33	1.36	1.36
21	My teachers ask me about what things I want to learn in school.	147	18.37	51.02	25.17	3.4	2.04
22	I enjoy learning at school.	147	23.81	53.74	15.65	3.4	3.4
23	I feel that my work in school is hard enough.	147	29.25	53.06	9.52	6.12	2.04
24	I know who to ask to get help if I find my work too hard.	147	62.59	28.57	4.08	2.72	2.04
25	I am encouraged by staff to do the best I can.	147	51.02	29.93	12.24	4.76	2.04
26	I am happy with the quality of teaching in my school.	147	44.22	38.78	6.8	8.16	2.04

SEED no: 5256127

01 Your experience by percentage chart (sharing)

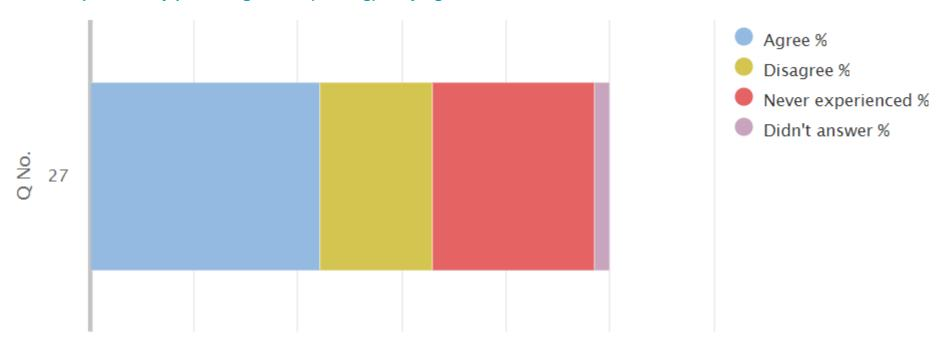


SEED no: 5256127

01 Your experience by percentage (sharing) bullying

Q No.	Question	Response Count	Agree %	Disagree %	Never experienced %	Didn't answer %
27	My school deals well with any bullying.	147	44.22	21.77	31.29	2.72

01 Your experience by percentage chart (sharing) bullying

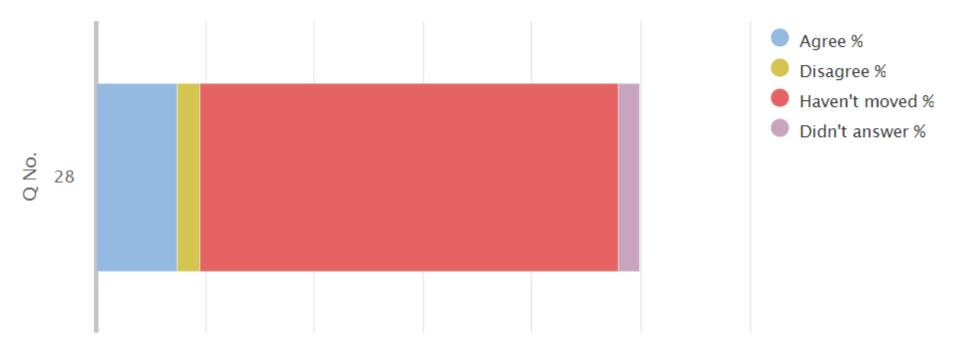


SEED no: 5256127

01 Your experience by percentage (sharing) moved

Q No.	Question	Response Count	Agree %	Disagree %	Haven't moved %	Didn't answer %
28	I was well supported if I moved to a new school within the last year.	147	14.97	4.08	76.87	4.08

01 Your experience by percentage chart (sharing) moved



SEED no: 5256127

Questionnaire for parents/carers of children in primary stages (04)

04 Your experience by percentage (sharing)

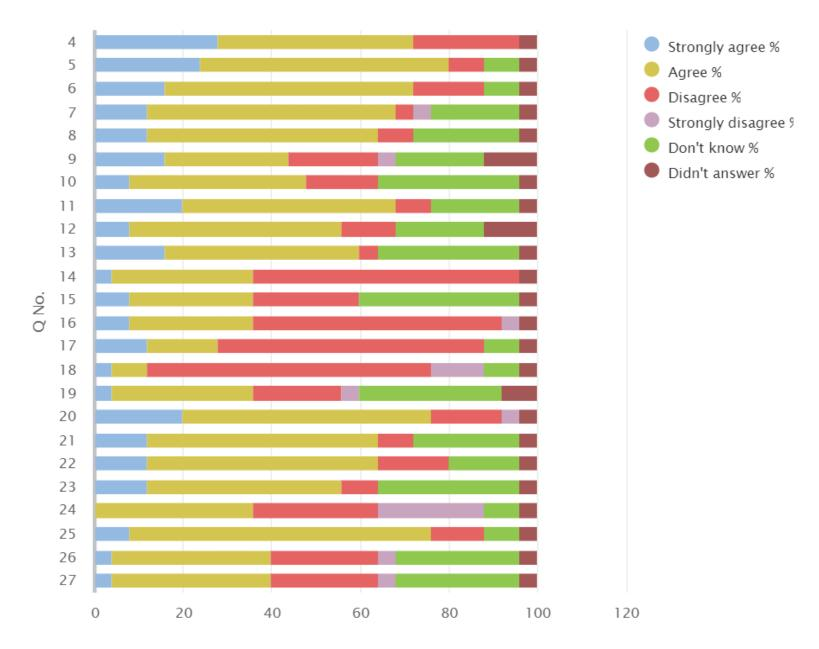
Q No.	Question	Response Count	Strongly agree %	Agree %	Disagree %	Strongly disagree %	Don't know %	Didn't answer %
4	My child likes being at this school.	25	28	44	24	0.00	0.00	4
5	Staff treat my child fairly and with respect.	25	24	56	8	0.00	8	4
6	I feel that my child is safe at the school.	25	16	56	16	0.00	8	4
7	The school helps my child to feel confident.	25	12	56	4	4	20	4
8	I feel staff really know my child as an individual.	25	12	52	8	0.00	24	4
9	My child finds their learning activities hard enough.	25	16	28	20	4	20	12
10	My child receives the help he/she needs to do well.	25	8	40	16	0.00	32	4
11	My child is encouraged by the school to be healthy and take regular exercise.	25	20	48	8	0.00	20	4
12	The school supports my child's emotional wellbeing.	25	8	48	12	0.00	20	12
13	My child is making good progress at the school.	25	16	44	4	0.00	32	4
14	I receive helpful, regular feedback about how my child is learning and developing e.g. informal feedback, reports and learning profiles.	25	4	32	60	0.00	0.00	4
15	The information I receive about how my child is doing reaches me at the right time.	25	8	28	24	0.00	36	4
16	I understand how my child's progress is assessed.	25	8	28	56	4	0.00	4
17	The school gives me advice on how to support my child's learning at home.	25	12	16	60	0.00	8	4
18	The school organises activities where my child and I can learn together.	25	4	8	64	12	8	4
19	The school takes my views into account when making changes.	25	4	32	20	4	32	8
20	I feel comfortable approaching the school with questions, suggestions and/or a problem.	25	20	56	16	4	0.00	4
21	I feel encouraged to be involved in the work of the Parent Council and/or parent association.	25	12	52	8	0.00	24	4
22	I am kept informed about the work of the Parent Council and/or parent association.	25	12	52	16	0.00	16	4

Q No.	Question (cont.)	Response Count	Strongly agree %	Agree %	Disagree %	Strongly disagree %	Don't know %	Didn't answer %
23	I am satisfied with the quality of teaching in the school.	25	12	44	8	0.00	32	4
24	The school is well led and managed.	25	0.00	36	28	24	8	4
25	The school encourages children to treat others with respect.	25	8	68	12	0.00	8	4
26	I would recommend the school to other parents.	25	4	36	24	4	28	4
27	Overall, I am satisfied with the school.	25	4	36	24	4	28	4

SEED no: 5256127

SEED no: 5256127

04 Your experience by percentage chart (sharing)



SEED no: 5256127

04 Your experience by percentage (sharing) bullying

Q No.	Question	Response Count	Strongly agree %	Agree %	Disagree %	Strongly disagree %	Never experienced %	Didn't answer %
28	The school deals well with any bullying.	25	4	8	12	8	64	4

04 Your experience by percentage chart (sharing) bullying

